





UV/Vis microplate and cuvette spectrophotometer — Freedom for any photometric research application



Thermo Scientific Multiskan GO UV/Vis Microplate and Cuvette Spectrophotometer – freedom for any photometric research application

The Thermo Scientific Multiskan GO microplate spectrophotometer is a handy tool for virtually all photometric research applications. Select any measurement wavelength from low UV to visible with just a few keyboard clicks to measure both cuvettes and microplates, all according to your assay and throughput requirements.

You can control Multiskan® GO as stand-alone with straightforward internal software for quick and simple measurements or easily set up even the most demanding applications with the truly intuitive Thermo Scientific Skanlt Software for PC control. Both options offer a selection of multiple languages for operation.

Multiskan GO offers

- Freely selectable wavelengths from 200 - 1000 nm for the demands of various assays
- Both microplate and cuvette reading for any throughput requirements
- Very fast plate measurements and a full spectrum of a sample in less than 10 seconds
- High quality data guaranteed by extensive self diagnostics
- A unique power save function for reduced energy consumption
- Visual internal software on a large color screen for quick measurements
- Easy and logical assay setup for demanding assays with the powerful Skanlt® Software
- A selection of eight different operation languages

Flexibility and performance for various photometric applications

Multiskan GO microplate spectrophotometer supports endpoint, kinetic and spectral scanning assays. It reads 96- and 384-well microplates with and without lids, and all major cuvette types. The reading speed of Multiskan GO is exceptionally fast; all wells in a 96-well plate are measured in less than 6 seconds, and a full 384 well plate is measured in just 10 seconds.

A broad wavelength range with the UV area, pathlength correction as well as fast spectral scanning makes it an ideal tool for any photometric research application, including DNA, RNA and protein analysis.

Both the microplate chamber and cuvette holder are equipped with temperature control up to 45°C to enable temperature sensitive applications such as enzyme kinetics or cellular assays. Shaking speed can be selected to ensure that the samples in the microplate stay homogeneous.

Easy to swap assays with free wavelength selection

Wavelength selection in Multiskan GO is done by using an advanced monochromator system. Any wavelength between 200 and 1000 nm can be selected at any time. Using the spectral scanning feature, the whole spectrum of a sample can be scanned in 1 nm increments to allow identification of the optimal measurement wavelength for a new assay. The complete spectrum of a sample can be scanned in just 10 seconds. Additionally, the narrow measurement bandwidth ensures excellent spectral resolution.

Stand-alone use for quick measurements

The Multiskan GO can be controlled without a computer using the visual internal software and its large color display making it convenient for quick and simple measurements of both microplates and cuvettes. Ready-made sessions for measuring DNA and RNA concentrations and easy-to-use formulae for ratiometric





Thermo Scientific Multiskan GO without cuvette

or background correction measurements are available for cuvettes in the internal software. Any measurement data can easily be saved on a USB memory stick for transfer to a computer for further processing.

The internal software can be operated in English, German, French, Spanish, Portuguese, Russian, Chinese and Japanese, all according to your language preference.

Visual and comprehensive assay setup with Skanlt Software

The logical and truly user-friendly interface of the Skanlt Software makes the instrument control and assay setup easy – even for advanced applications. The Skanlt Software offers a comprehensive selection of inbuilt calculations, including quantitative curve fit, qualitative classification, kinetic calculations, spectral reduction and parallel line analysis*) (PLA) to make data reduction very straightforward.

In addition, any measurement or calculated data in the Skanlt Software can be automatically exported to Excel with just one mouse click.

The same language selection as for the internal software is available also for the Skanlt Software. It simply speaks your language.

High quality data and consistent performance

The optical system in Multiskan GO has been engineered to ensure first-rate performance and high quality results. The design incorporates a dual beam optical system which includes an internal reference channel ensuring consistent results during any measurement condition.

Extensive automatic self diagnostics at instrument start-up verifies all major instrument functionalities, such as measurement positioning, lamp and monocromator, as well as measurement electronics operation. In addition, continuous runtime control of optical and mechanical functions guarantee stable day-to-day and year-on-year performance and reliability. Multiskan GO is designed so you can trust the integrity of your results, always.

Energy-saving for a better environment

Multiskan GO features a unique power save functionality that is automatically activated when the instrument is on but not in use. By pressing any instrument key or by using the Skanlt Software, the power is instantly resumed and Multiskan GO is ready for use. When the power save is activated, it reduces the energy consumption of the instrument over 70%.

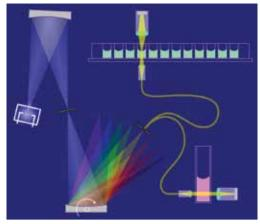
Meets RoHS Directive

Built using the highest quality components, Multiskan GO conforms to the RoHS (Restriction of Hazardous Substances) directives.

Specially designed for automation

Increase assay throughput by integrating the Multiskan GO with stackers and automated systems. The Multiskan GO's plate carrier is specially-designed for convenient robotic arm access to allow microplate gripping in portrait and landscape configurations. The Skanlt Software automation interface enables easy integration with automated systems.

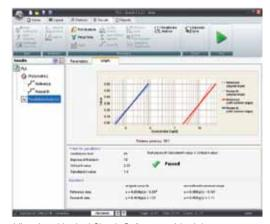
* In Skanlt Software, the calcuation is performed in compliance with the European Pharmacopoeia quidelines.



The built-in monochromator makes it easy to select any measurement wavelength



Easy to use internal software for quick plate or cuvette measurements



Visual and logical Skanlt Software with eight language versions



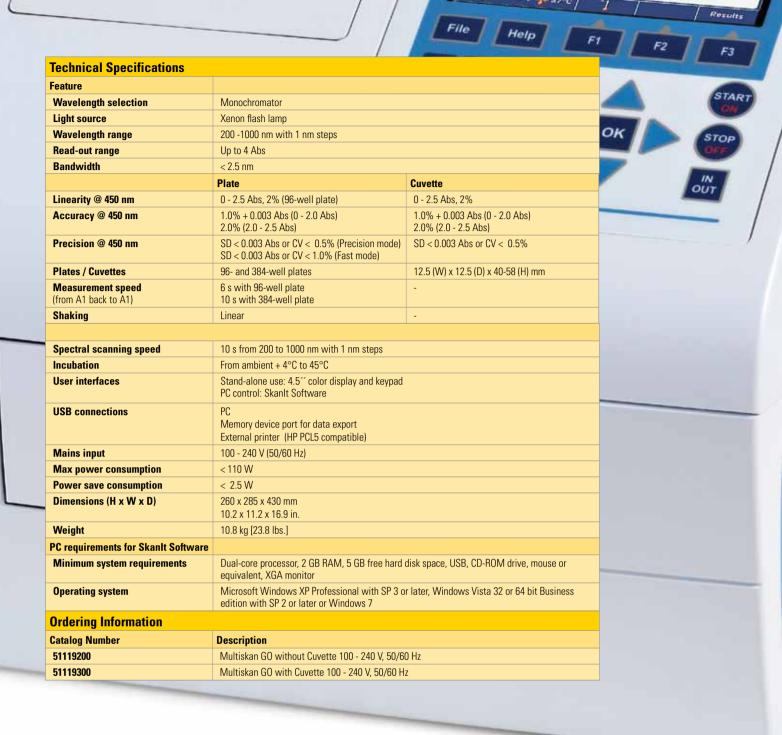
USB port for easy data transfer



Multiskan GO accepts versatile cuvettes

Typical applications

- DNA or RNA quantitation and purity
- Protein assays
- Enzyme assays
- Kinetic assays
- Immunoassays
- Cell proliferation and cytotoxicity assays
- Apoptosis assays
- Reporter gene assays
- GPCR assays



© 2010 Thermo Fisher Scientific Inc. All rights reserved. Windows, Vista and Excel are registered trademarks of Microsoft Corporation. IBM is a registered trademark of International Business Machines Corporation. All other trademarks are the property of Thermo Fisher Scientific Inc. and its subsidiaries. Specifications, terms and pricing are subject to change. Not all products are available in all countries. Please consult your local sales representative for details.

North America: USA/Canada 800 345 0206

Europe: Austria +43 1 801 40 0, Belgium +32 53 73 42 41, France +33 2 2803 2180, Germany national toll free 08001-536 376, Germany international +49 6184 90 6940, Italy +39 02 02 95059 448, Netherlands +31 76 571 4440, Nordic/Baltic countries +358 9 329 100, Russia/CIS +7 (495) 739 76 41, Spain/Portugal +34 93 223 09 18, Switzerland +41 44 454 12 12, UK/Ireland +44 870 609 9203

Asia: China +86 21 6865 4588 or +86 10 8419 3588, India toll free 1800 22 8374, India +91 22 6716 2200, Japan +81 45 453 9220, Other Asian countries +852 2885 4613

Countries not listed: +49 6184 90 6940 or +33 2 2803 2180

www.thermoscientific.com/multiskanGO www.thermoscientific.com

